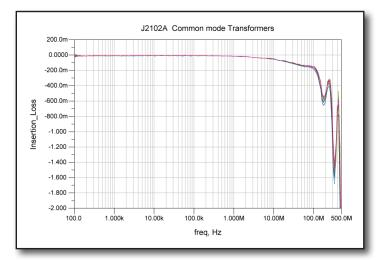


J2102A Common Mode Transformer

Product specifications are subject to change without notice.

The simplest and most effective method for eliminating a ground loop is to add a wideband common mode transformer to the measurement, such as the Picotest J2102A Common Mode Transformer. The transformer for a low impedance PDN measurement must have very wide bandwidth, low loss and tight coupling, otherwise, the results will not be accurate over the measured frequency range. It is also important to maintain the 50 Ohm transmission line impedance through this transformer. The J2102A accomplishes this with ease.

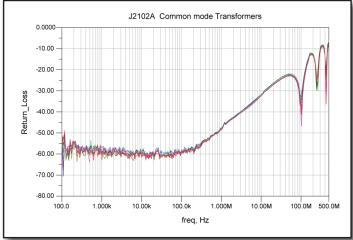


J2102A Insertion Loss Graph

KEY FEATURES:

J2102A Common Mode Transformer

- Greatly attenuates the effects of low frequency ground loops
- Supports the 2 Port Shunt Thru impedance measurement required for Power Distribution Networks (PDN's)
- Maintains 50 Ohm transmission line integrity to approximately 500MHz
- Works with all types of test equipment to eliminate ground loops, such as Network Analyzers, Oscilloscopes and Spectrum Analyzers



J2102A Return Loss Graph

Accessories to Sharpen Your Analyzer's Focus

J2102A Common Mode Transformer

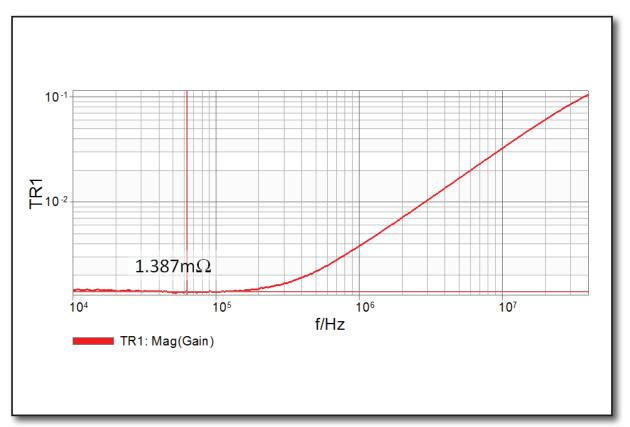


Specifications		
Characteristic	Rating	
Recommended Bandwidth	1Hz-100MHz	
Insertion Loss	1Hz-100MHz 0.2dB typical, 0.5dB max	
Return Loss	1Hz-100MHz 20dB typical, 10dB min	
Max voltage	50V	
Temperature Range	0 - 50 C	
Maximum Altitude	6000 FT	

Mechanical characteristics	
Dimensions (box only) (box + connectors)	109.22 mm x 89.66 mm x 50.80 mm 4.30" x3.53" x 2.00" 122.68 mm x 89.66 mm x 50.80 mm 4.83" x3.53" x 2.00"
Weight	0.210 kg / 0.463 lbs

Connectors

Connectors	
Input	BNC
Output	BNC



J2102A 1milliOhm Resistor Measurement

Product specifications are subject to change without notice.

Copyright © 2012 PICOTEST

Need more information: 1-877-914-PICO (7426) info@picotest.com www.picotest.com